

RMP400



EN	Publications for this product are available by scanning the barcode or visiting www.renishaw.com/rmp400.	
DE	Für dieses Produkt stehen weitere Informationen zur Verfügung. Scannen Sie dazu den Barcode oder besuchen Sie www.renishaw.de/rmp400.	
ES	Para acceder a las publicaciones sobre este producto escanee el código de barras o visite www.renishaw.es/rmp400.	
FR	Les documentations pour ce produit sont disponibles en scannant le code barres ou en visitant www.renishaw.fr/rmp400.	
IT	Le pubblicazioni relative a questo prodotto sono disponibili scansionando il codice a lato oppure visitando il sito: www.renishaw.it/rmp400.	
日本語	本製品に関する資料については、バーコードをスキャンするか www.renishaw.jp/rmp400 をご覧ください。	

Issued: 08.2021

PL	Dostęp do dokumentacji tego produktu można uzyskać, skanując kod kreskowy lub odwiedzając witrynę www.renishaw.pl/rmp400.	
cs	Publikace pro tento produkt jsou k dispozici po naskenování QR kódu nebo na stránce www.renishaw.cz/rmp400.	
RU	Если вас интересует информация об этом продукте, отсканируйте штрих-код или посетите сайт www.renishaw.ru/rmp400.	
中文 (繁體)	可透過下列方式獲得此產品的出版物 透過掃描條碼,或造訪: www.renishaw.com.tw/rmp400。	
中文 (简体)	可通过以下方式获得此产品的相关文档: 扫描二维码,或访问 www.renishaw.com.cn/rmp400。	
한국어	본 제품에 대한 간행물은 바코드를 스캔하거나 다음을 방문하여 확인하실 수있습니다 www.renishaw.co.kr/rmp400.	



Intended use

The RMP400 is a radio spindle probe that enables automated workpiece inspection and job set-up on multi-tasking machines, machining centres and gantry machining centres.

Safety

Information to the user

This product is supplied with non-rechargeable lithium metal batteries. Refer to the battery manufacturer's literature for specific battery operating, safety and disposal guidelines.

- · Do not attempt to recharge the batteries.
- · Replace the batteries only with the specified type.
- · Do not mix new and used batteries in the product.
- . Do not mix different types or brands of batteries in the product.
- Ensure that all batteries are inserted with the correct polarity in accordance with the instructions in this manual and indicated on the product.
- · Do not store the batteries in direct sunlight.
- · Do not expose the batteries to water.
- · Do not expose the batteries to heat or dispose of the batteries in a fire.
- · Avoid forced discharge of the batteries.
- Do not short circuit the batteries.
- Do not disassemble, apply excessive pressure, pierce, deform or subject the batteries to impact.
- · Do not swallow the batteries.
- · Keep the batteries out of the reach of children.
- · If the batteries are swollen or damaged do not use them in the product and exercise caution when handling them.
- · Dispose of waste batteries in accordance with your local environmental and safety laws.

Ensure that you comply with international and national battery transport regulations when transporting the batteries or this product with the batteries inserted. Lithium metal batteries are classified as dangerous goods for transportation and require labelling and packaging in accordance with the dangerous goods regulations before being offered for transportation. To reduce the risk of shipment delays, should you need to return this product for any reason, do not return any batteries.

In all applications involving the use of machine tools, eye protection is recommended.

The RMP400 has a glass window. Handle with care if broken to avoid injury.

Information to the machine supplier/installer

It is the machine supplier's responsibility to ensure that the user is made aware of any hazards involved during operation, including those mentioned in Renishaw product literature, and to ensure that adequate guards and safety interlocks are provided.

If the probe fails, the probe signal may falsely indicate a probe seated condition. Do not rely on probe signals to halt the movement of the machine.

Information to the equipment installer

All Renishaw equipment is designed to comply with the relevant EU and FCC regulatory requirements. It is the responsibility of the equipment installer to ensure that the following guidelines are adhered to, in order for the product to function in accordance with these regulations:

- Any interface MUST be installed in a position away from any potential sources of electrical noise (for example, power transformers, servo drives).
- All 0 V/ground connections should be connected to the machine "star point" (the "star point" is a single point return for all equipment
 ground and screen cables). This is very important and failure to adhere to this can cause a potential difference between grounds.
- · All screens must be connected as outlined in the user instructions.
- Cables must not be routed alongside high current sources (for example, motor power supply cables), or be near high-speed data lines.
- · Cable lengths should always be kept to a minimum.

Equipment operation

If this equipment is used in a manner not specified by the manufacturer, the protection provided by the equipment may be impaired.

Batteries	½ AA (3.6 V) lithium-thionyl chloride × 2					
		Saft	LS 14250	X	Dubilier	SB-AA02
		Tadiran	SL-750		Maxell	ER3S
		Xeno	XL-050F		Sanyo	CR 14250 SE
					Tadiran	SL-350, SL-550, TL-4902, TL-5902, TL-2150, TL-5101
					Varta	CR ½ AA

Fitting the stylus



CAUTION

Remove the battery isolation device from the battery compartment before use.

* Take care not to short the battery contacts as this may be a fire hazard. Ensure the contact strips are located securely.



ΕN

Configuring the probe


The following sections describe the process of reviewing and configuring the probe settings. The Trigger Logic[™] app simplifies this process with clear, interactive instructions and informative videos. The app can also be used with radio probes for probe acquisition.




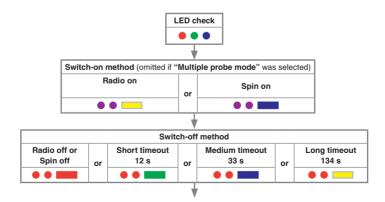


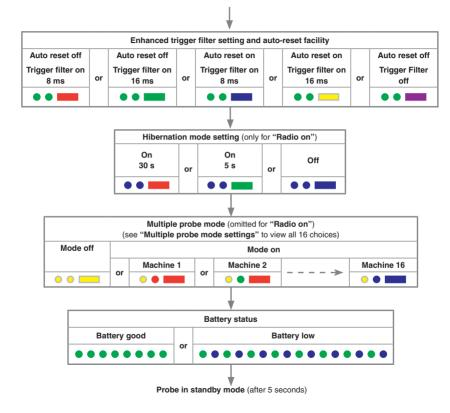
This page is intentionally left blank.

Reviewing the probe settings

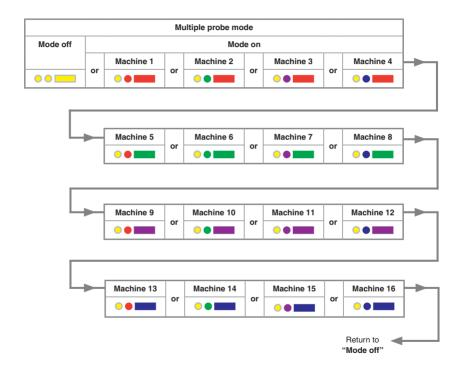






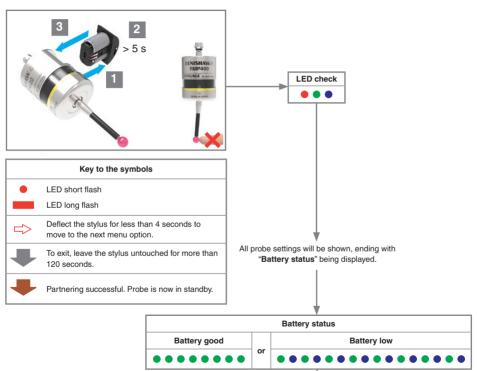


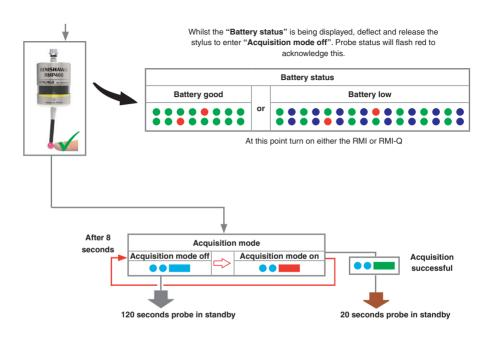
Multiple probe mode settings



This page is intentionally left blank.

Probe partnering function



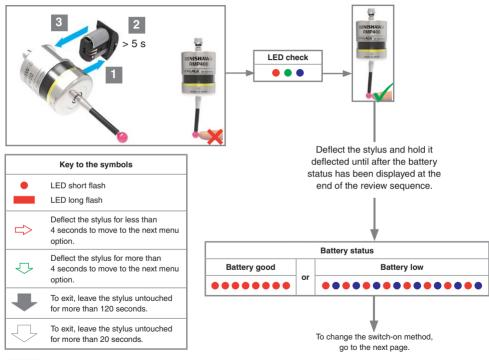


If partnering is unsuccessful "Acquisition mode off" will be displayed again after 8 seconds.

Deflect the stylus for less than 4 seconds to select "Acquisition mode on" again.

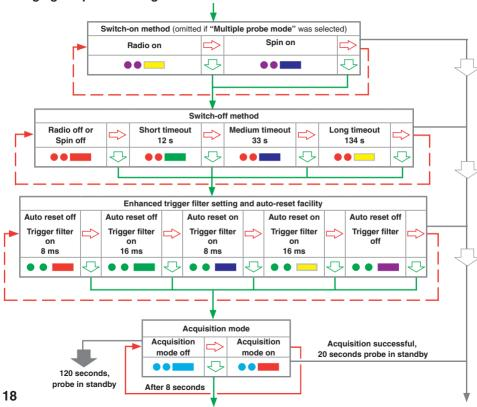
This page is intentionally left blank.

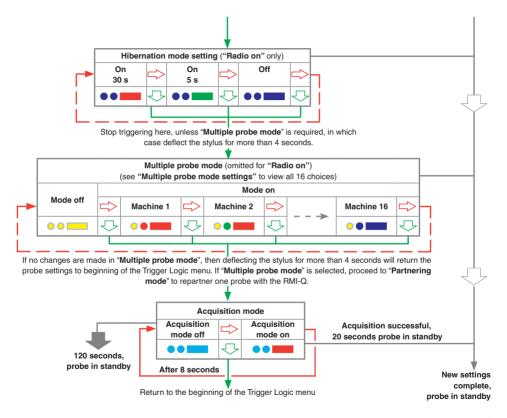
Placing the probe in configuration mode



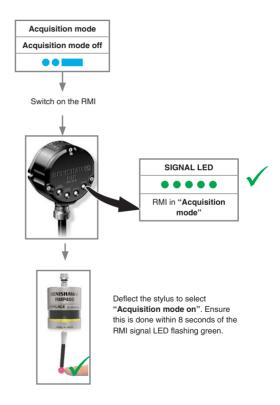
CAUTION: Do not remove the batteries whilst in configuration mode. To exit, leave the stylus untouched for more than 20 seconds.

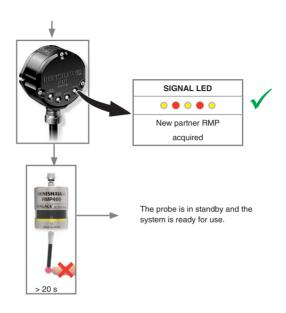
Changing the probe settings





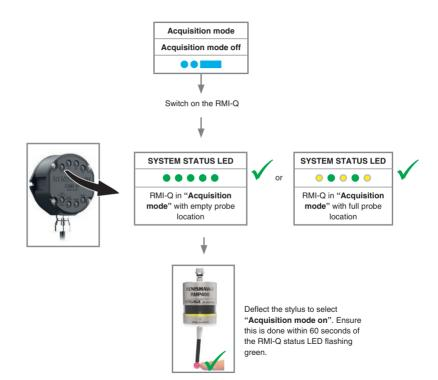
RMP400 - RMI partnership

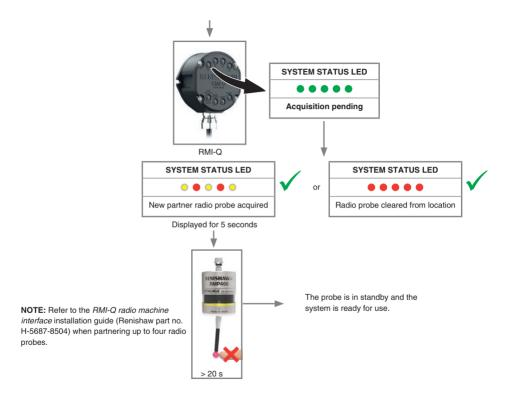





NOTE: Refer to the RMI radio machine interface installation guide (Renishaw part no. H-4113-8554) when partnering the RMP400.

RMP400 - RMI-Q partnership





Mounting the probe on a shank





Stylus on-centre adjustment





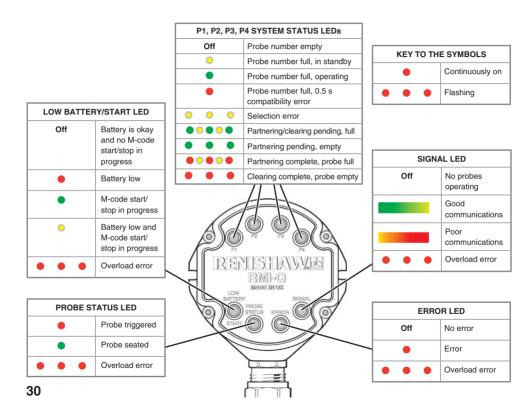


Cleaning

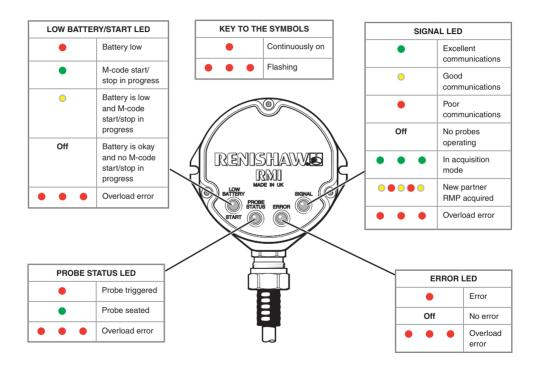
Use a clean cloth.



RMI-Q visual diagnostics



RMI visual diagnostics



This page is intentionally left blank.

© 2018-2021 Renishaw plc. All rights reserved.

This document may not be copied or reproduced in whole or in part, or transferred to any other media or language, by any means, without the prior written permission of Renishaw plc.

Renishaw plc. Registered in England and Wales. Company no: 1106260. Registered office: New Mills, Wotton-under-Edge, Gloucestershire, GL12 8JR, UK.

Disclaimer

WHILE CONSIDERABLE EFFORT WAS MADE TO VERIFY THE ACCURACY OF THIS DOCUMENT AT PUBLICATION, ALL WARRANTIES, CONDITIONS, REPRESENTATIONS AND LIABILITY, HOWSOEVER ARISING, ARE EXCLUDED TO THE EXTENT PERMITTED BY LAW.

RENISHAW RESERVES THE RIGHT TO MAKE CHANGES TO THIS DOCUMENT AND TO THE EQUIPMENT, AND/OR SOFTWARE AND THE SPECIFICATION DESCRIBED HEREIN WITHOUT OBLIGATION TO PROVIDE NOTICE OF SUCH CHANGES.

Trade marks

RENISHAW® and the probe symbol are registered trade marks of Renishaw plc. Renishaw product names, designations and the mark 'apply innovation' are trade marks of Renishaw plc or its subsidiaries.

Google Play and the Google Play logo are trademarks of Google LLC.

Apple and the Apple logo are trademarks of Apple Inc., registered in the U.S. and other countries. App Store is a service mark of Apple Inc., registered in the U.S. and other countries.

Other brand, product or company names are trade marks of their respective owners.

Warranty

Unless you and Renishaw have agreed and signed a separate written agreement, the equipment and/or software are sold subject to the Renishaw Standard Terms and Conditions supplied with such equipment and/or software, or available on request from your local Renishaw office.

Renishaw warrants its equipment and software for a limited period (as set out in the Standard Terms and Conditions), provided that they are installed and used exactly as defined in associated Renishaw documentation. You should consult these Standard Terms and Conditions to find out the full details of your warranty.

Equipment and/or software purchased by you from a third-party supplier is subject to separate terms and conditions supplied with such equipment and/or software. You should contact your third-party supplier for details.

Declaration of conformity



Benishaw plc hereby declares that the RMP400 is in compliance with the essential requirements and other relevant provisions of:

- the applicable EU directives
- · the relevant statutory instruments under UK law

The full text of the declaration of conformity is available at: www.renishaw.com/mtpdoc

Disposal of waste electrical and electronic equipment (WEEE)



The use of this symbol on Renishaw products and/or accompanying documentation indicates that the product should not be mixed with general household waste upon disposal. It is the responsibility of the end user to dispose of this product at a designated collection point for waste electrical and electronic equipment (WEEE) to enable reuse or recycling. Correct disposal of this product will help to save valuable resources and prevent potential negative effects on the environment. For more information, contact your local waste disposal service or Renishaw distributor.

Disposal of batteries



The use of this symbol on the batteries, packaging or accompanying documents indicates that used batteries should not be mixed with general household waste. Dispose of the used batteries at a designated collection point. This will prevent potential negative effects on the environment and human health which could otherwise arise from inappropriate waste handling. Contact your local authority or waste disposal service concerning the separate collection and disposal of batteries. All lithium and rechargeable batteries must be fully discharged or protected from short circuiting prior to disposal.

REACH regulation

Information required by Article 33(1) of Regulation (EC) No 1907/2006 ("REACH") relating to products containing substances of very high concern (SVHCs) is available at:

www.renishaw.com/REACH

China RoHS

For more information on China RoHS, visit: www.renishaw.com/ChinaRoHS

FCC information to user (USA only)

47 CFR Section 15.19

This device complies with part 15 of the FCC Rules. Operation is subject to the following two conditions:

- 1. This device may not cause harmful interference, and
- 2. This device must accept any interference received, including interference that may cause undesired operation.

47 CFR Section 15.21

The user is cautioned that any changes or modifications not expressly approved by Renishaw plc or authorised representative could void the user's authority to operate the equipment.

47 CFR Section 15.105

This equipment has been tested and found to comply with the limits for a Class A digital device, pursuant to part 15 of the FCC Rules. These limits are designed to provide reasonable protection against harmful interference when the equipment is operated in a commercial environment. This equipment generates, uses, and can radiate radio frequency energy and, if not installed and used in accordance with the instruction manual, may cause harmful interference to radio communications. Operation of this equipment in a residential area is likely to cause harmful interference in which case the user will be required to correct the interference at his own expense.

Patents

Features of RMP400 and features of similar products are the subject of one or more of the following patents and/or patent applications:

CN 100416216	EP 1425550	IN 215787	US 6941671
CN 100466003	EP 1457786	IN 234921	US 7145468
CN 101142461	EP 1576560	IN 305341	US 7285935
CN 101171493	EP 1613921	IN 307453	US 7316077
CN 101198836	EP 1804020	IN 364693	US 7441707
CN 101476859	EP 1866602	IN 8707/DELNP/2008	US 7486195
CN 101482402	EP 1880163	WO 2004/057552	US 7603789
	EP 1893937	JP 4237051	US 7665219
	EP 1931936	JP 4575781	US 7689379
	EP 2154471	JP 4852411	US 7792654
	EP 2216761	JP 5238749	US 7812736
		JP 5283501	US 7821420
		JP 5308811	US 8140287
		JP 5357541	US 9140547
		JP 5390719	
		JP 5611297	
		KR 1001244	
		TW I333052	

雷尼绍(上海)贸易有限公司

中国上海市静安区江场三路288号 18幢楼1楼 200436

T +86 21 6180 6416 F +86 21 6180 6418

E shanghai@renishaw.com

www.renishaw.com.cn

安全须知

用户须知

本产品随附非充电式钾金属电池。有关具体的电池工作。安全性和外置指导原则。请参阅电池制造商提供的资料。

- 请勿尝试给电池充电。
- 请仅使用指定类型的电池进行更换。
- 请勿在本产品中将新旧电池混用。
- 请勿在本产品中混用不同类型或品牌的电池。
- 请按照本手册中的说明和产品上的指示 确保所有电池安装的正负极方向正确。
- 请勿将电池存放在阳光直射的地方。
- 请勿使电池接触水.
- 请勿将电池加热或弃入火中。
- 请避免将电池强制放电。
- 请勿使电池短路。
- 请勿对电池讲行拆解 穿诱 施加讨度压力 使其变形或将其暴露在易受到冲击的环境中。
- 请勿吞咽电池。
- 请将电池放在儿童无法接触的地方。
- 如果电池被吞咽或出现破损,请勿在产品上安装,并且应小心处理。
- 请按照当地的环境和安全法规处置用过的电池。

在运输电池或包含该等电池的产品时,请确保符合国际和国家电池运输条例。锂金属电池在运输中被归类为危险品,需要在发运前按照《危险品运输规则》(DGR)的规定粘贴标签并包装。为了减少运输延期的风险,无论出于何种原因,若您需要将本产品返回雷尼绍,请勿包含任何电池。

在所有涉及使用机床的应用中, 建议采取保护眼睛的措施。

RMP400有一个玻璃窗口。如果玻璃破碎、请务必小心、以免受伤。

机床供应商/安装商须知

机床制造商有责任确保用户了解操作中存在的任何危险,包括雷尼绍产品说明书中所述的危险,并应确保提供充分的防护装置和安全 联动装置。

如果测头测量失败,则有误发测头已复位状态信号的可能。切勿单凭测头信号来停止机床运动。

设备安装商须知

雷尼绍所有设备的设计均符合相关的EU和FCC监管要求。为使产品按照这些规定工作。设备安装商有责任保证遵守以下指导原则。

- 任何接口的安装位置必须远离任何潜在的电噪声源 如变压器 伺服系统驱动装置等。
- 所有0伏/接地连接都应当连接到机床接地终端上("接地终端"是所有设备地线和屏蔽电缆的单点回路)。这一点非常重要,不遵守 此规定会造成接地之间存在电位差;
- 所有屏蔽装置都必须按使用说明书中所述进行连接。
- 电缆线路不得与电机电源电缆等高电流源并行或靠近高速数据传输线。
- 电缆长度应始终保持最短。

设备操作

如果设备使用方式与制造商要求的方式不符,设备提供的保护功能可能会减弱。

Radio approvals

Australia:

&

Brazil:

ANATEL

06191-18-02812

Este equipamento não tem direito à proteção contra interferência prejudicial e não pode causar interferência em sistemas devidamente autorizados.

Canada: IC: 3928A-RMP400

This device complies with Industry Canada licence-exempt RSS standard(s). Operation is subject to the following two conditions: (1) this device may not cause interference, and (2) this device must accept any interference, including interference that may cause undesired operation of the device.

Le présent appareil est conforme aux CNR d'Industrie Canada applicables aux appareils radio exempts de licence. L'exploitation est autorisée aux deux conditions suivantes : (1)l'appareil ne doit pas produire de brouillage, et (2) l'utilisateur de l'appareil doit accepter tout brouillage radioélectrique subi, même si le brouillage est susceptible d'en compromettre le fonctionnement.

EU: ((

India: ETA-949/2017-RLSO(SR)

Japan:

R 205-180338

This device is granted pursuant to the Japanese Radio Law and the Japanese Telecommunications Business Law This device should not be modified (otherwise the granted designation number will become invalid).

Malaysia:



RAVG/22Y/0818/S(18-3048)

Mexico: ITF#RCPRERM18-1539

"La operación de este equipo está sujeta a las siguientes dos condiciones:

- (1) es posible que este equipo o dispositivo no cause interferencia perjudicial y
- (2) este equipo o dispositivo debe aceptar cualquier interferencia, incluyendo la que pueda causar su operación no deseada."

New Zealand:



Singapore:

Complies with IDA Standards DA105282

South Africa:



South Korea:



Class A Equipment (Industrial Use)

이 기기는 업무용(A급) 전자파적합기기로서 판 매자 또는 사용자는 이 점을 주의하시기 바 라 며, 가정외의 지역에서 사용하는 것을 목적으 로 합니다. Taiwan:



警語

經型式認證合格之低功率射頻電機, 非經許可, 公司、商號或使用者均不得擅自變更頻率、加大功率或變更原設計之特性及功能。

低功率射頻電機之使用不得影響飛航安全及干擾合法通信;經發現有干擾現象時,應立即停用,並改善至無干擾時方得繼續使用。

前項合法通信, 指依電信法規定作業之無線電通信。低功率射頻電機須忍受合法通信或工業、科學及醫療用電波輻射 性電機設備之干擾。

USA: FCC ID: KQGRMP400

Argentina Iceland Indonesia Liechtenstein Montenegro Norway Philippines Russia Switzerland Turkey

Exempt: China Thailand Vietnam

Renishaw plc

New Mills, Wotton-under-Edge Gloucestershire, GL12 8JR United Kingdom T +44 (0)1453 524524 F +44 (0)1453 524901 E uk@renishaw.com



For worldwide contact details, visit www.renishaw.com/contact



H-6570-8500-02